



UNION PACIFIC CORPORATION FOURTH QUARTER 2023 EARNINGS JANUARY 25, 2024

1

EXECUTIVE SUMMARY FOURTH QUARTER 2023

Jim Vena

Chief Executive Officer

Fourth Quarter Highlights & Executive Summary


Highlights

- \$2.71 Earnings per Share
- \$2.4B Operating Income
- \$6.2B Operating Revenue
- 60.9% Operating Ratio
- Freight Car Velocity up 14%
- Locomotive Productivity up 14%

Executive Summary

- Team demonstrated early success behind strategy of safety, service, and operational excellence
- Volume and productivity offset inflationary pressures in the Fourth Quarter to drive strong sequential operating ratio improvement
- Captured short-term business opportunities through fluid operations
- Service and efficiency metrics exhibit positive momentum to end the year

SAFETY + SERVICE & OPERATIONAL EXCELLENCE



	2023	2022	Variance	
Operating Revenues	\$6,159	\$6,180	-	
Operating Expenses	3,752	3,768	-	
Operating Income	2,407	2,412	-	%
Other Income	108	92	17	
Interest Expense	(331)	(333)	(1)	
Income Taxes	(532)	(533)	-	
Net Income	\$1,652	\$1,638	1	%
Weighted Average Diluted Shares	609.9	613.7	(1)	
Diluted EPS	\$2.71	\$2.67	1	
Operating Ratio	60.9%	61.0%	(0.1)	pts

Fourth Quarter Income Statement

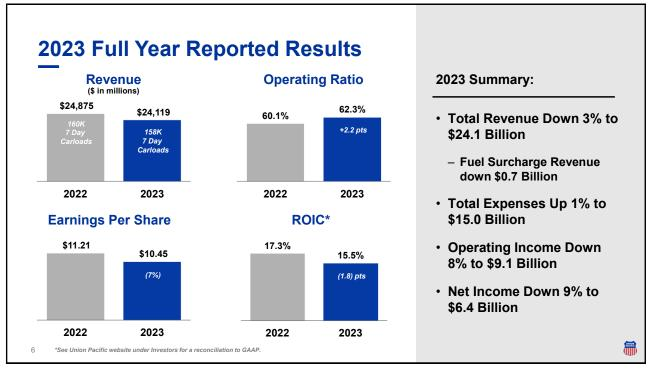
Freight Revenue Drivers:

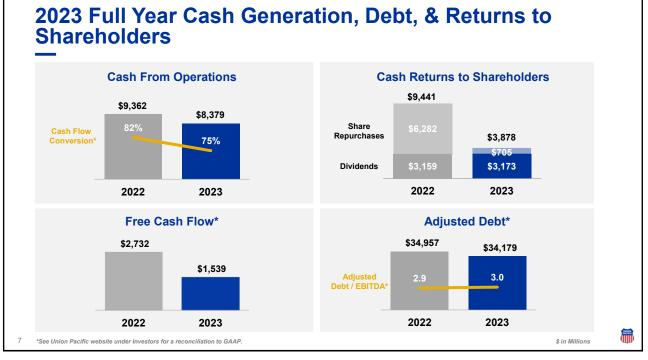
- + Volume 3.50%
- + Price/Mix 0.75%
- Fuel Surcharge (3.75%)

Operating Expense Drivers:

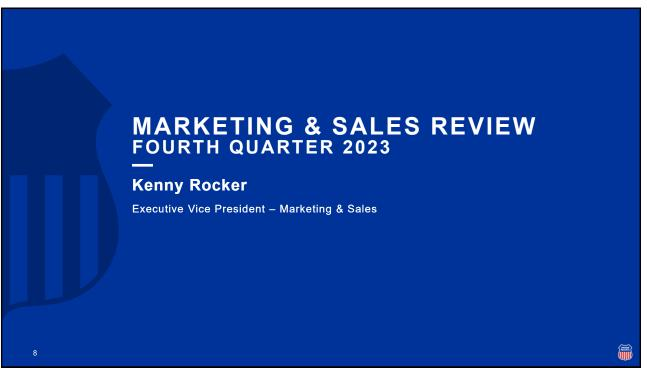
- + Lower Fuel Prices
- + Productivity
- + Greater Network Fluidity
- Inflationary Pressure
- Volume-Related Costs
- Increased Casualty Costs









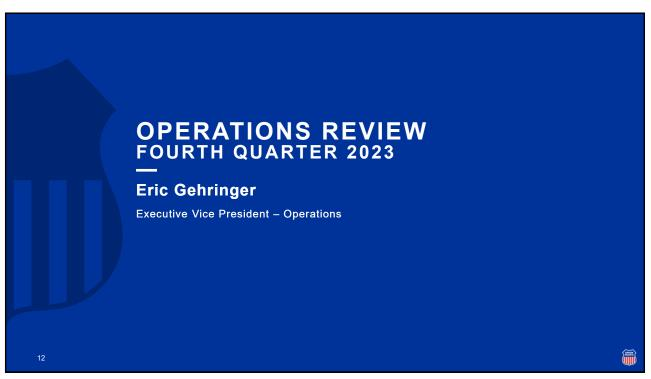


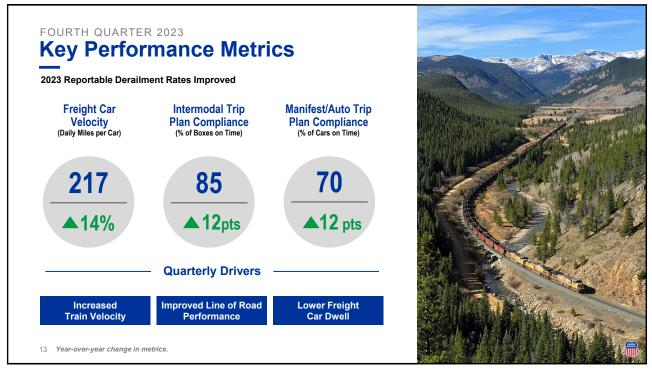
Commodity	Revenue	Volume	ARC	Quarterly Drivers
Bulk	\$1,938	522K	\$3,712	 Strong Demand for Fall Fertilizer Application Grain Products Business Development (BD) Wins Coal Challenged from Low Natural Gas Prices &
vs. 4Q'22	_{Flat}	▲ 3%	▼ 2%	Weather
Industrial	\$2,078	555K	\$3,742	 Petroleum & LPG BD Wins Improved Plastics Market Demand Globally Lower Demand for Sand
vs. 4Q'22	▲ 4%	▲ 3%	▲ 1%	
Premium	\$1,785	979K	\$1,824	 Auto Inventory Restocking & BD Wins Offset by UAV
vs. 4Q'22	▼ 3%	▲ 4%	▼ 7%	Strike Challenges Strength in West Coast Imports Domestic Business Development Growth

Fourth Quarter Commodity Review

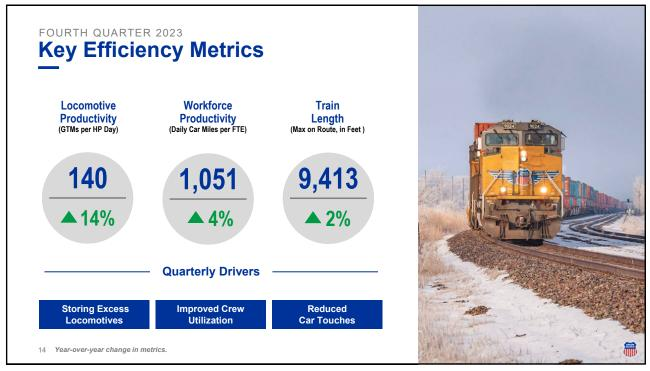

















2024 Outlook

- Volume Outlook Muted by International Intermodal Business Loss, Lower Coal Demand, and Soft Economic Conditions
- Pricing Dollars in Excess of Inflation Dollars
- No Change to Long-Term Capital Allocation Strategy
 - Capital Plan of \$3.4 Billion
 - No First Quarter Share Repurchases



17





Cautionary Information

This presentation and related materials contain statements about the Company's future that are not statements of historical fact, including specifically the statements regarding the Company's expectations with respect to economic conditions and demand levels, its ability to improve network performance (including those in response to increased traffic), its results of operations, and potential impacts of public health crises, including pandemics, epidemics or the outbreak of other contagious diseases, such as coronavirus and its variants (COVID), and the Russia-Ukraine and Israeli wars. These statements are, or will be, forward-looking statements within the meaning of Section 27A of the Securities Act of 1933 and Section 21E of the Securities Exchange Act of 1934. Forward-looking statements also generally include, without limitation, information or statements regarding: projections, predictions, expectations, estimates or forecasts as to the Company's and its subsidiaries' business, financial, and operational results, and future economic performance; and management's beliefs, expectations, goals, and objectives and other similar expressions concerning matters that are not historical facts.

Forward-looking statements should not be read as a guarantee of future performance or results, and will not necessarily be accurate indications of the times that, or by which, such performance or results will be achieved. Forward-looking information, including expectations regarding operational and financial improvements and the Company's future performance or results are subject to risks and uncertainties that could cause actual performance or results to differ materially from those expressed in the statement. Important factors, including risk factors, could affect the Company's and its subsidiaries' future results and could cause those results or other outcomes to differ materially from those expressed or implied in the forward-looking statements. Information regarding risk factors and other cautionary information are available in the Company's Annual Report on Form 10-K for 2022, which was filed with the SEC on February 10, 2023. The Company updates information regarding risk factors if circumstances require such updates in its periodic reports on Form 10-Q and its subsequent Annual Reports on Form 10-K (or such other reports that may be filed with the SEC).

Forward-looking statements speak only as of, and are based only upon information available on, the date the statements were made. The Company assumes no obligation to update forward-looking information to reflect actual results, changes in assumptions or changes in other factors affecting forward-looking information. If the Company does update one or more forward-looking statements, no inference should be drawn that the Company will make additional updates with respect thereto or with respect to other forward-looking statements. References to our website are provided for convenience and, therefore, information on or available through the website is not, and should not be deemed to be, incorporated by reference herein.



QUESTION & ANSWER SESSION THANK YOU

21

UNION



Fourth Quarter 2023 Operating Ratio and EPS

Favorable / (Unfavorable)

Operating Ratio Fourth Quarter 2022 Reported 61.0% Fuel Price (net) 0.0 pts Casualty (0.6) pts	\$2.67 (\$0.11)
	(\$0.11)
Casualty (0.6) pts	
	(\$0.05)
Core Results 0.7 pts	\$0.20
Fourth Quarter 2023 Reported 60.9%	\$2.71

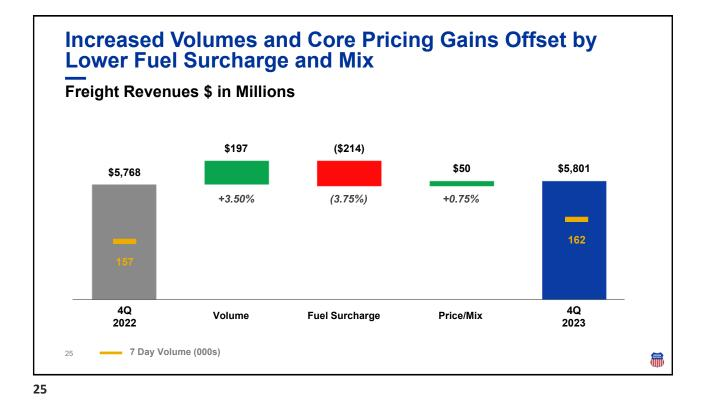
23

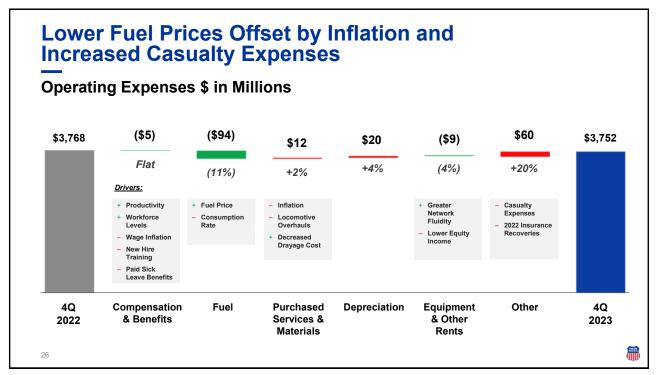
23

Full Year 2023 Operating Ratio and EPS

Favorable / (Unfavorable)

	Operating Ratio	EPS
Full Year 2022 Reported	60.1%	\$11.21
Fuel Price (net)	0.5 pts	(\$0.15)
Casualty	(0.4) pts	(\$0.13)
2023 Brakepersons Buyout	(0.3) pts	(\$0.09)
2022 PEB Labor Accrual	0.3 pts	\$0.11
Third Quarter '23 One-Time Write-offs	(0.2) pts	(\$0.04)
Core Results	(2.1) pts	(\$0.48)
'22 & '23 Lower Tax Rate & '22 Real Estate Gain	N/A	(\$0.11)
First Quarter '23 Real Estate Gain	N/A	\$0.13
Full Year 2023 Reported	62.3%	\$10.45







- Compensation & Benefits Inflation: ~5%
- Fuel Price: ~\$3.00 per gallon
- Depreciation: Up ~3.5% vs. 2023
- Other Expense: Flat to down vs. 2023
- Reported Other Income: Decline of ~\$100 million vs. 2023
 - First Quarter 2023 included \$107 million one-time real estate transaction
- Tax Rate: ~24%

