

UNION PACIFIC INVESTOR PITCHBOOK

FEBRUARY 2024

1

Cautionary Information

This presentation and related materials contain statements about the Company's future that are not statements of historical fact, including specifically the statements regarding the Company's expectations with respect to economic conditions and demand levels, its ability to improve network performance (including those in response to increased traffic), its results of operations, and potential impacts of public health crises, including pandemics, epidemics or the outbreak of other contagious diseases, such as coronavirus and its variants (COVID), and the Russia-Ukraine and Israel-Hamas wars. These statements are, or will be, forward-looking statements within the meaning of Section 27A of the Securities Act of 1933 and Section 21E of the Securities Exchange Act of 1934. Forward-looking statements also generally include, without limitation, information or statements regarding: projections, predictions, expectations, estimates or forecasts as to the Company's and its subsidiaries' business, financial, and operational results, and future economic performance; and management's beliefs, expectations, goals, and objectives and other similar expressions concerning matters that are not historical facts.

Forward-looking statements should not be read as a guarantee of future performance or results, and will not necessarily be accurate indications of the times that, or by which, such performance or results will be achieved. Forward-looking information, including expectations regarding operational and financial improvements and the Company's future performance or results are subject to risks and uncertainties that could cause actual performance or results to differ materially from those expressed in the statement. Important factors, including risk factors, could affect the Company's and its subsidiaries' future results and could cause those results or other outcomes to differ materially from those expressed or implied in the forward-looking statements. Information regarding risk factors and other cautionary information are available in the Company's Annual Report on Form 10-K for 2023, which was filed with the SEC on February 9, 2024. The Company updates information regarding risk factors if circumstances require such updates in its periodic reports on Form 10-Q and its subsequent Annual Reports on Form 10-K (or such other reports that may be filed with the SEC).

Forward-looking statements speak only as of, and are based only upon information available on, the date the statements were made. The Company assumes no obligation to update forward-looking information to reflect actual results, changes in assumptions or changes in other factors affecting forward-looking information. If the Company does update one or more forward-looking statements, no inference should be drawn that the Company will make additional updates with respect thereto or with respect to other forward-looking statements. References to our website are provided for convenience and, therefore, information on or available through the website is not, and should not be deemed to be, incorporated by reference herein.

2

Union Pacific Investor PitchBook

Contents:	<u>Slide</u>
Union Pacific's Strategy	. 4
Safety	. 6
Service	9
Key Performance Metrics	. 10
Operational Excellence	. 12
Key Efficiency Metrics	. 13
Growth	. 16
Volume Outlook	. 17
Financial Review	. 29
Capital Plan	
Financial Outlook	33
Sustainability	. 35

Fast Facts

32,693 ROUTE MILES IN 23 STATES WITH 7 BORDER CROSSINGS 8.1 Million annual carloads 7,154 locomotives 59,189 rail cars 32,973 employees

30,000 RAILROAD CROSSINGS

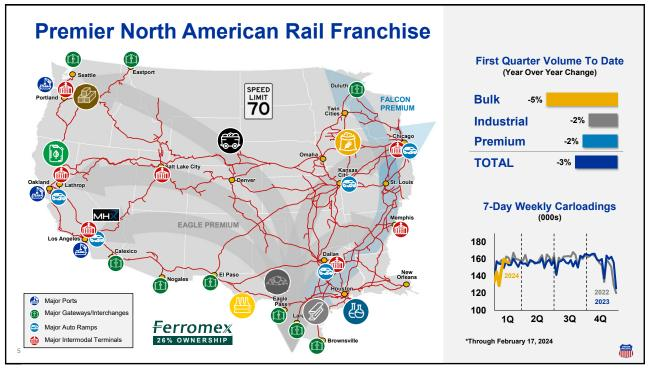
16,700 BRIDGES

As of December 31, 2023

3

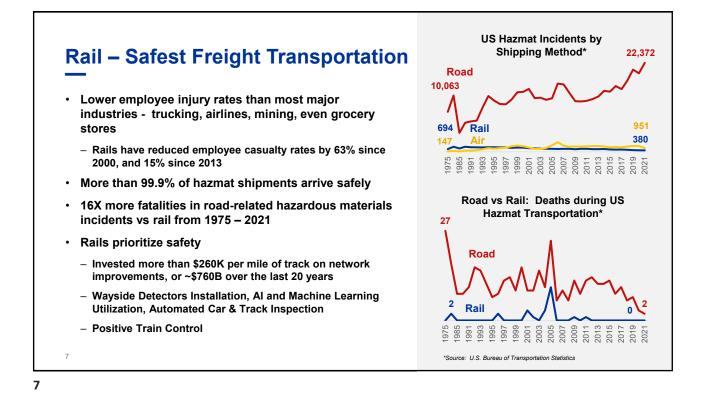
3

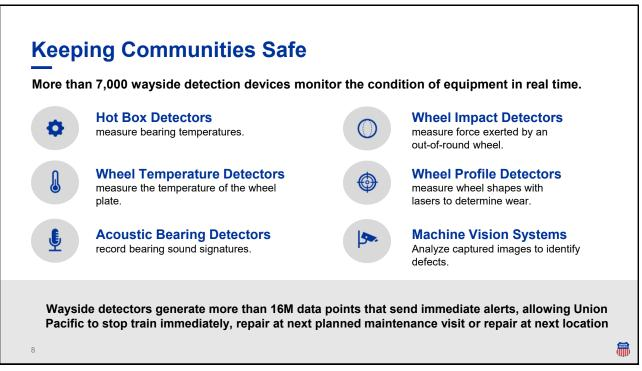





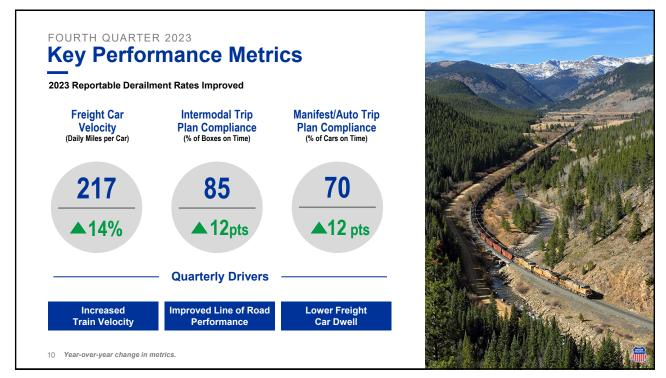












Improving the Customer Experience

API Solutions



- Numerous customer sign-ups and active customers
- New Services: Tableau Data Connector, Create Waybill, Invoice & Route

Container GPS




- Completed on large portion of container fleet
- End-to-end container visibility including door sensors

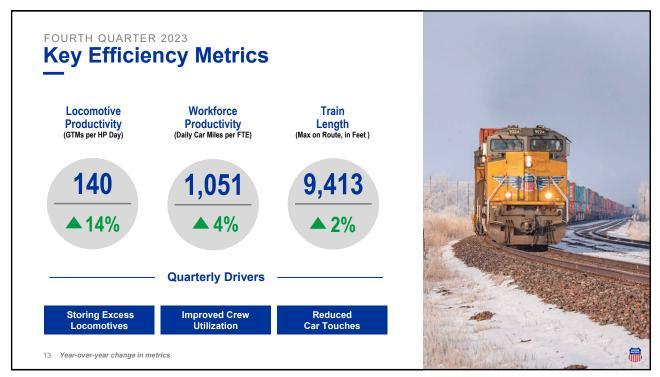
RailPulse Pilot

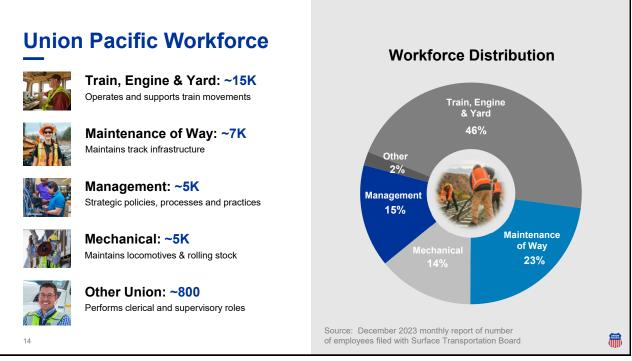


- Testing sensors in live operating environment
 - GPS
- Load / Empty
- Open / Close
- Identifying practical use cases to test

11





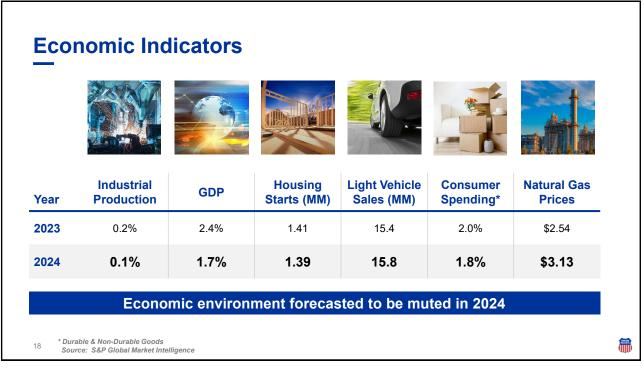


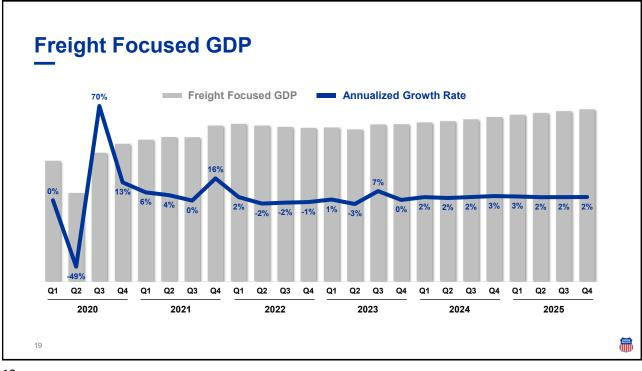
Technology Transforming Operations at Union Pacific Integration **Automation** Implementation Customer Lift Equipment Precision Gate Technology • UPGo Carrier / Driver Hostlers Contractor • Gate Intermodal Vision • Ports Damage Detection Widespan Crane Industry Data Sharing Inventory Contractor Safety Reporting Autonomous Trucking Driver Interaction Mobile Terminal 15

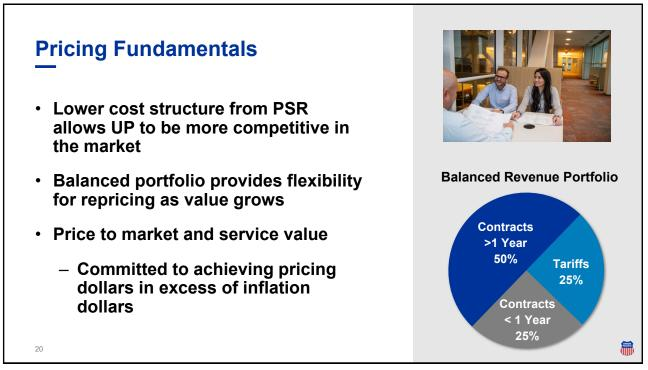


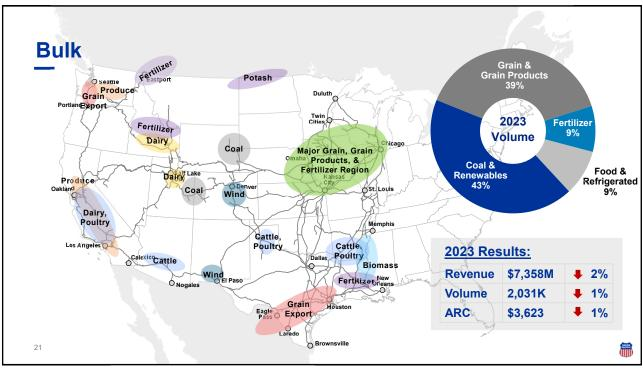


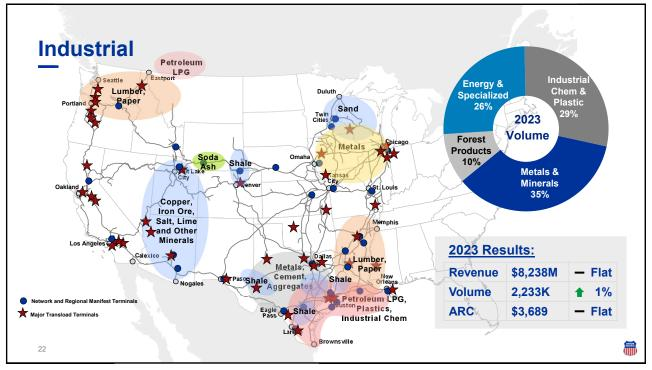


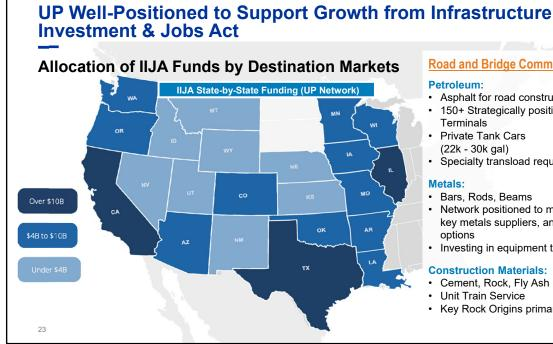












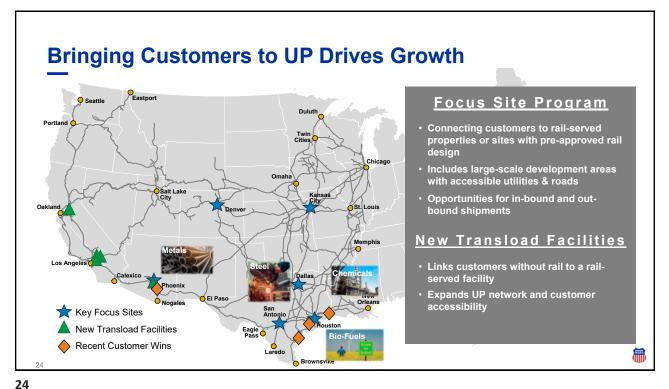
Road and Bridge Commodities

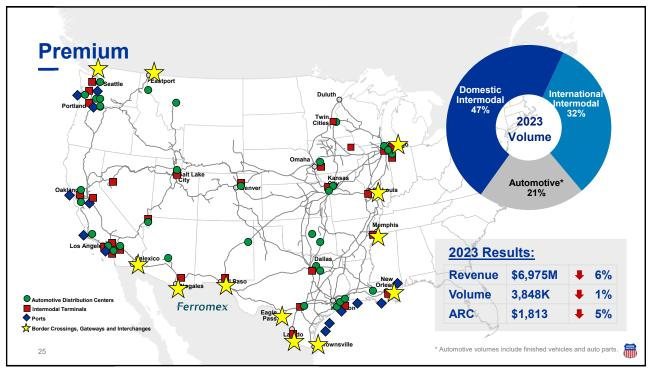
- Asphalt for road construction
- 150+ Strategically positional Asphalt
- **Private Tank Cars**
- Specialty transload required
- · Bars, Rods, Beams
- · Network positioned to market demand, key metals suppliers, and Loup transload
- Investing in equipment to support growth

Construction Materials:

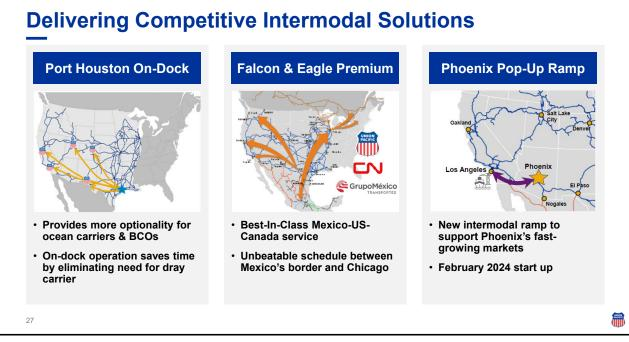
- · Cement, Rock, Fly Ash
- Unit Train Service
- Key Rock Origins primarily TX, OK, AR



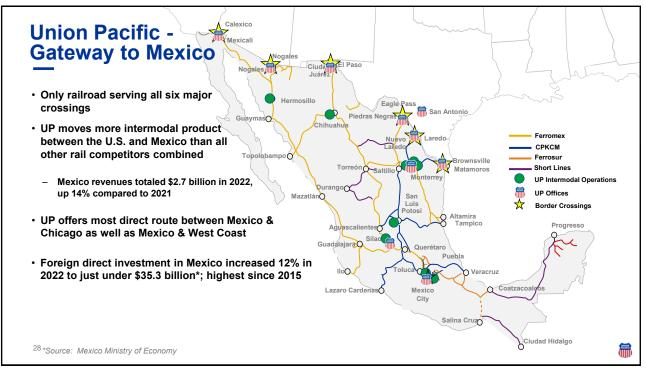


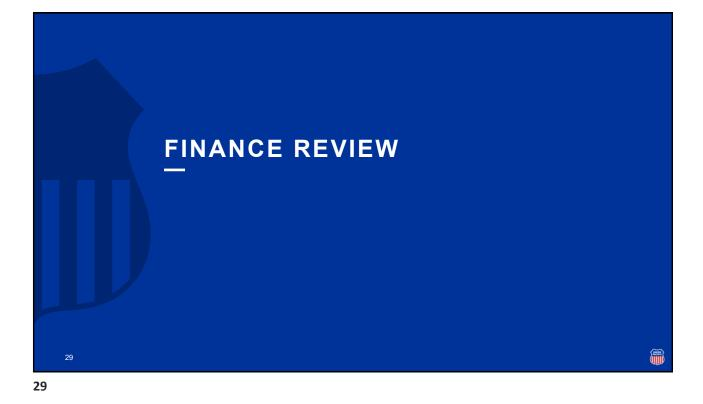


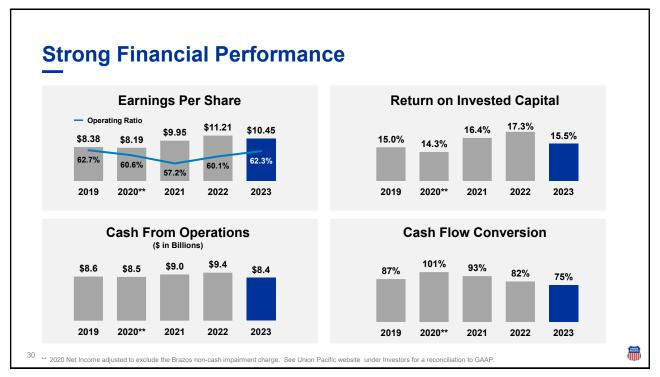


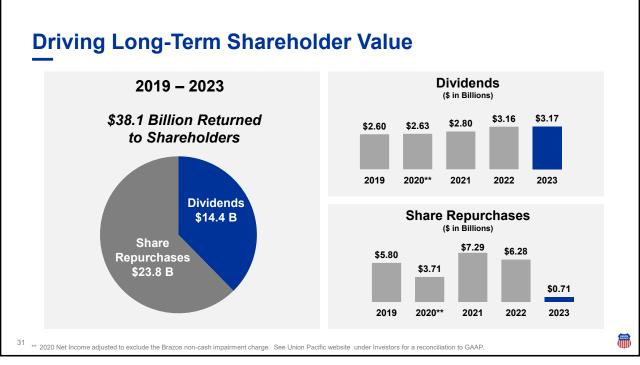















2024 Outlook

- Volume Outlook Muted by International Intermodal Business Loss, Lower Coal Demand, and Soft Economic Conditions
- Pricing Dollars in Excess of Inflation Dollars
- No Change to Long-Term Capital Allocation Strategy
 - Capital Plan of \$3.4 Billion
 - No First Quarter Share Repurchases



33

33

2024 Full Year Financial Assumptions

- Inflation (excluding fuel): ~5%
- Compensation & Benefits Inflation: ~5%
- Fuel Price: ~\$3.00 per gallon
- Depreciation: Up ~3.5% vs. 2023
- Other Expense: Flat to down vs. 2023
- Reported Other Income: Decline of ~\$100 million vs. 2023
 - First Quarter 2023 included \$107 million one-time real estate transaction
- Tax Rate: ~24%







UP is Green – and Getting Greener

Rail is only 2% of total U.S. GHG emissions

UP is committed to reducing absolute Scope 1 and Scope 2 GHG emissions by 26% in 2030 from 2018 base

- Largest locomotive modernization investment in rail industry
- Low-carbon fuel consumption has climbed above 4% of total diesel consumed; goal of 20% by 2030
- Partnering to build hybrid-electric locomotives
- Piloting battery-electric locomotives for yard operations
- Energy Management Systems implemented in roughly 75% of active road fleet; fully implemented by 2025
- 36 Source: EPA's fast facts on Transportation Greenhouse Gas Emissions

