

Cautionary Information

This presentation and related materials contain statements about the Company's future that are not statements of historical fact, including specifically the statements regarding the Company's expectations with respect to economic conditions and demand levels, its ability to improve network performance (including those in response to increased traffic), its results of operations, and potential impacts of the COVID-19 pandemic and the Russian-Ukraine conflict. These statements are, or will be, forward-looking statements within the meaning of Section 27A of the Securities Act of 1933 and Section 21E of the Securities Exchange Act of 1934. Forward-looking statements also generally include, without limitation, information or statements regarding: projections, predictions, expectations, estimates or forecasts as to the Company's and its subsidiaries' business, financial, and operational results, and future economic performance; and management's beliefs, expectations, goals, and objectives and other similar expressions concerning matters that are not historical facts

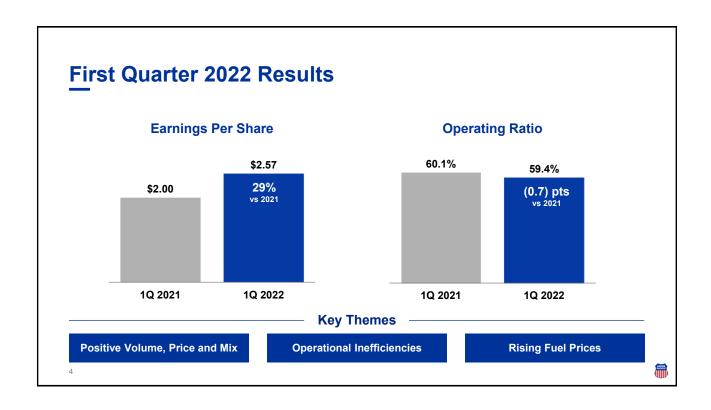
Forward-looking statements should not be read as a guarantee of future performance or results, and will not necessarily be accurate indications of the times that, or by which, such performance or results will be achieved. Forward-looking information, including expectations regarding operational and financial improvements and the Company's future performance or results are subject to risks and uncertainties that could cause actual performance or results to differ materially from those expressed in the statement. Important factors, including risk factors, could affect the Company's and its subsidiaries' future results and could cause those results or other outcomes to differ materially from those expressed or implied in the forward-looking statements. Information regarding risk factors and other cautionary information are available in the Company's Annual Report on Form 10-K for 2021, which was filed with the SEC on February 4, 2022. The Company updates information regarding risk factors if circumstances require such updates in its periodic reports on Form 10-Q and its subsequent Annual Reports on Form 10-K (or such other reports that may be filed with the SEC).

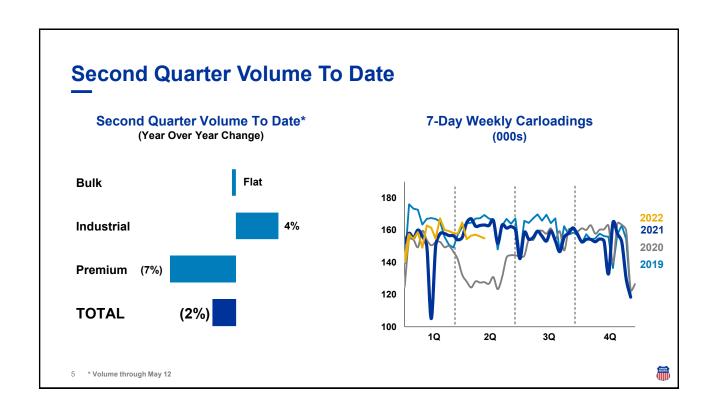
Forward-looking statements speak only as of, and are based only upon information available on, the date the statements were made. The Company assumes no obligation to update forward-looking information to reflect actual results, changes in assumptions or changes in other factors affecting forward-looking information. If the Company does update one or more forward-looking statements, no inference should be drawn that the Company will make additional updates with respect thereto or with respect to other forward-looking statements. References to our website are provided for convenience and, therefore, information on or available through the website is not, and should not be deemed to be, incorporated by reference herein.

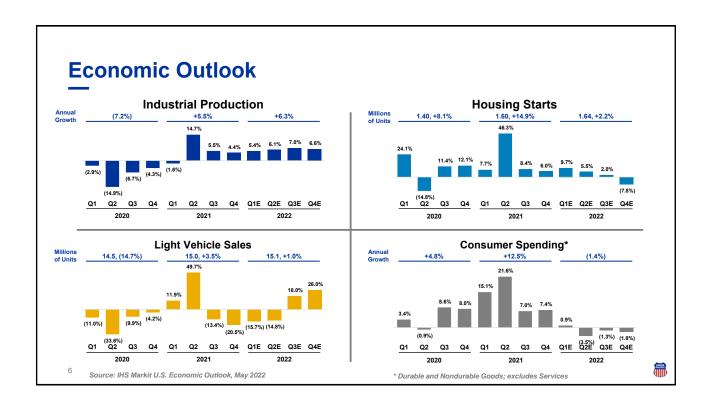















2022 Guidance

Updated:

- Operating Ratio Beginning with "55", up from ~55.5%
 - Pressure from Rising Fuel Prices and Current Operational Performance

Affirmed:

- Full Year Volume Growth Exceeding Industrial Production
- · Pricing Gains in Excess of Inflation Dollars
- Incremental Margins of mid-60%
- Capital Spending of \$3.3 Billion
- Dividend Payout Target of 45% of Earnings
 - 10% Dividend per Share Increase for 2nd Quarter
- Share Repurchases in Line with 2021



Industry Leading Financial Results

2022 - 2024

Revenue Growth

Volume: Exceed Industrial Production, ~3% CAGR

Core Price Gains Above Inflation \$

Capital, Leverage, and Returns

Capital Investments <15% of Revenue Strong Investment Grade Credit Rating ROIC ~17%

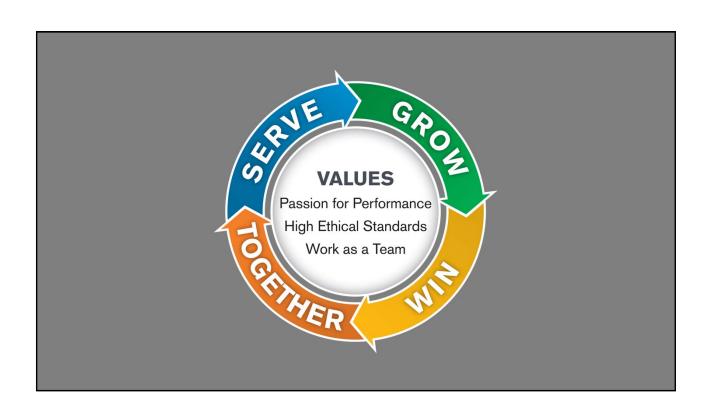
Profitability

2022 Operating Ratio Beginning with "55"; Industry Leader Mid to High 60% Incremental Margins Low Double Digit EPS Growth CAGR

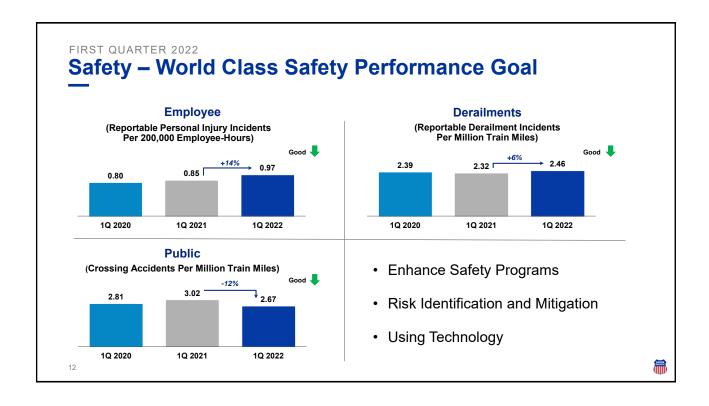
Cash to Shareholders

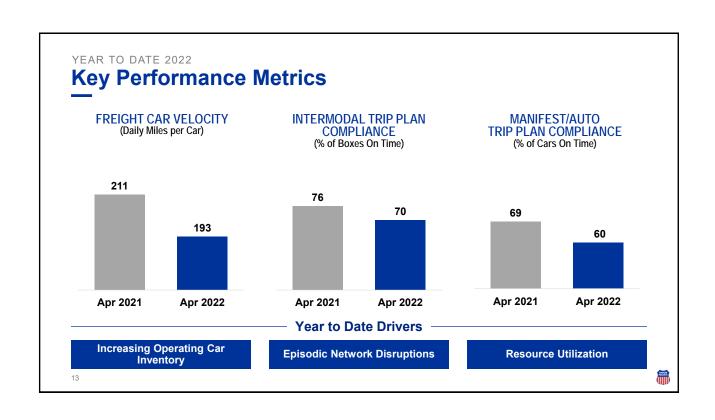
~100% Cash Conversion Share Repurchases \$18 - 19 Billion Dividend Payout Ratio 45%

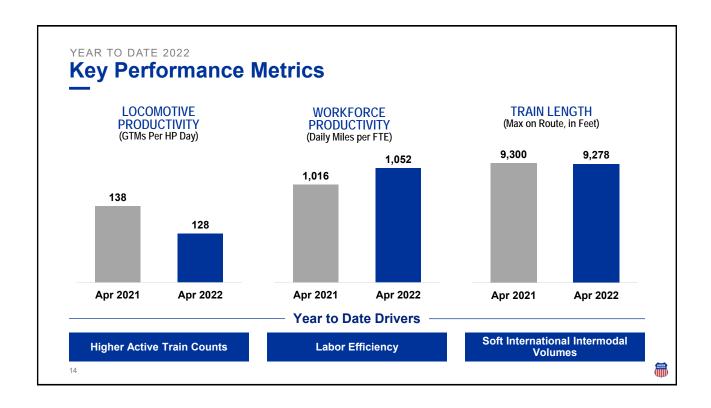


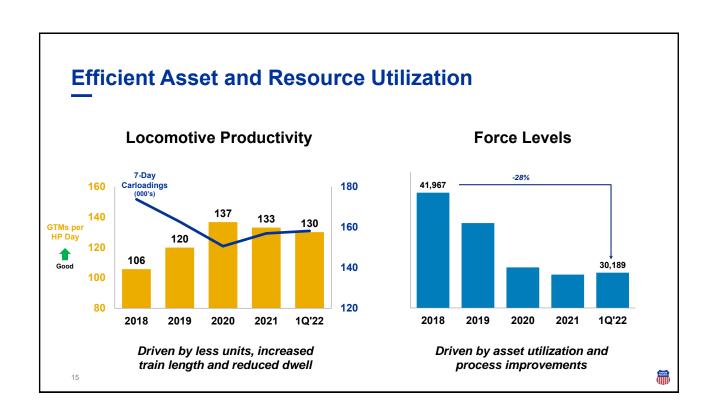


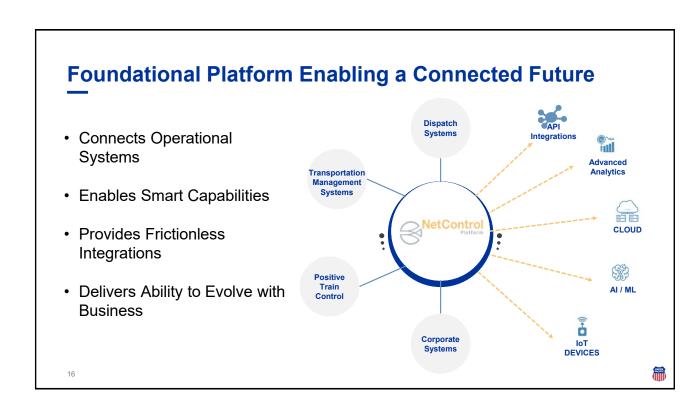












Terminal Planner & Precision Train Builder

- Optimizes Terminal Connections and Train Profiles
- Creates Terminal Capacity
- Enables More Efficient Operation
- Improves Customer Experience



Engineering Technology – Rail Sensor

Improving Reliability, Performance and Efficiency







Semi Autonomous Track Inspections via:

- Geometry Car
- Boxcars
- Locomotives

Engineering Renewal Automation

Simplifying the Process and Reducing Touch Points

Wood Tie Unloading





Tie Plate Distribution Automation



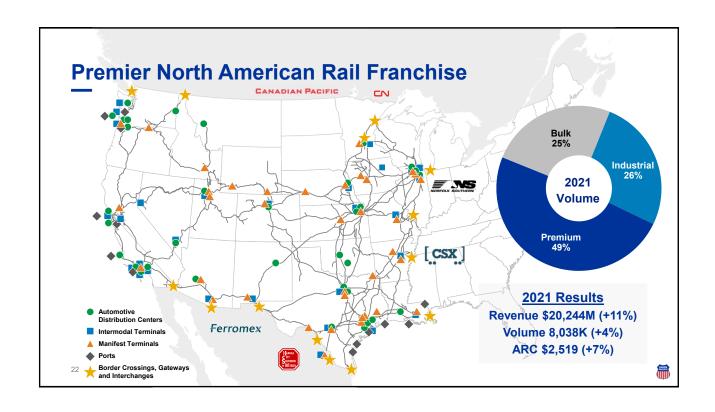


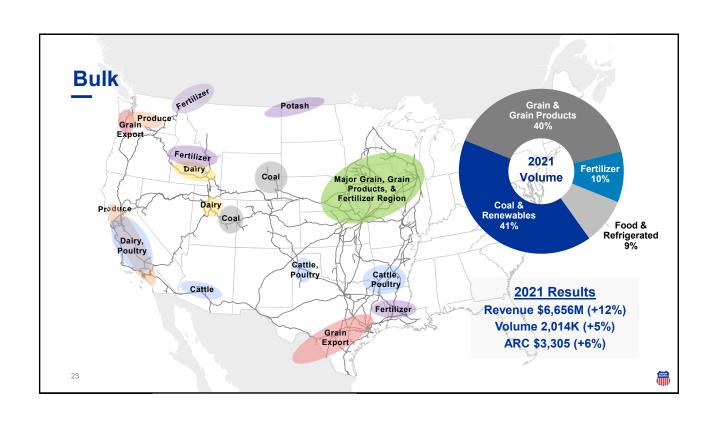


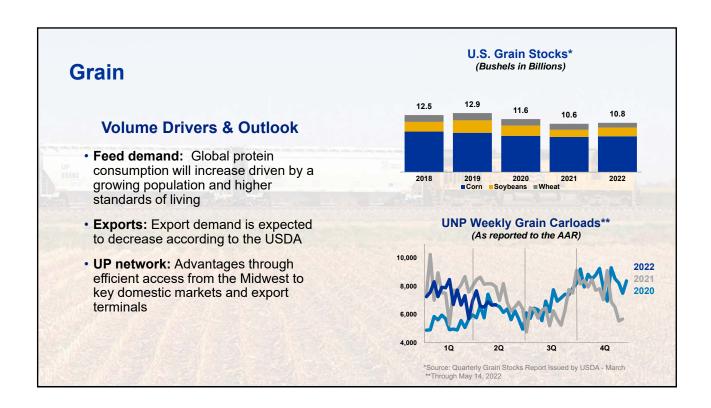
- Driver Maps
- Improving Ramp Signage
- UPGo
- Digital Tutorials
- New Gate Technology

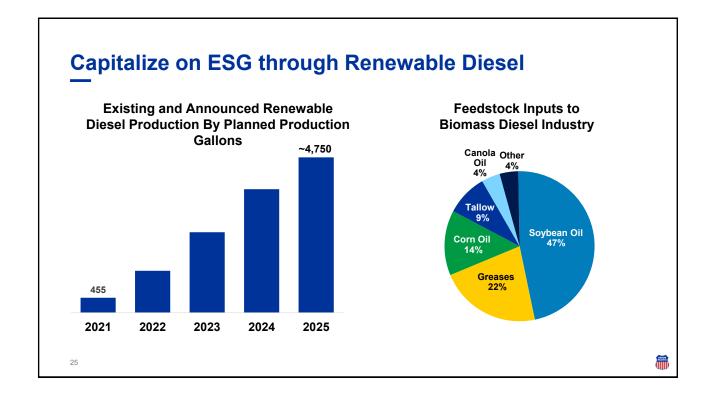


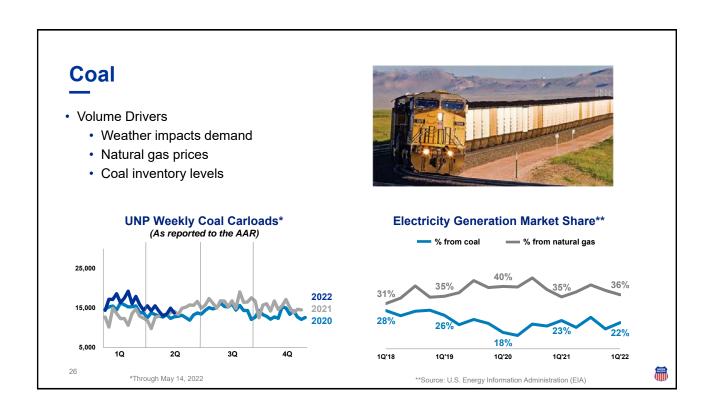


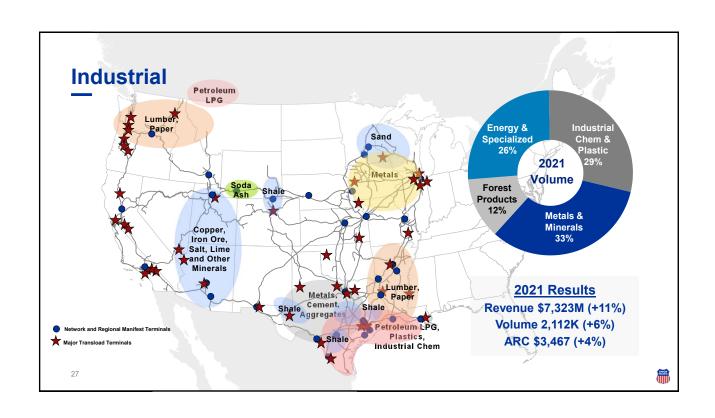




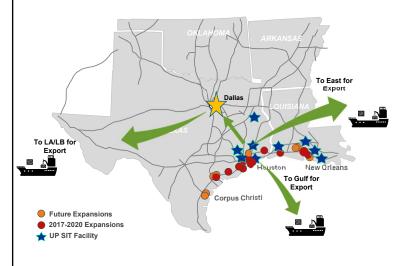








Strong Franchise to Support Plastics Growth



- \$209 billion completed and planned petrochemical investment in Gulf*
- Industry leader in plastics rail transportation
 - Comprehensive product offerings & service excellence
 - Expansive Storage in Transit (SIT)
 - Export Optionality
 - Dallas to Dock service solution for export plastics



28 *Source: American Chemistry Council, February 2021

Prime Pointe Industrial Park

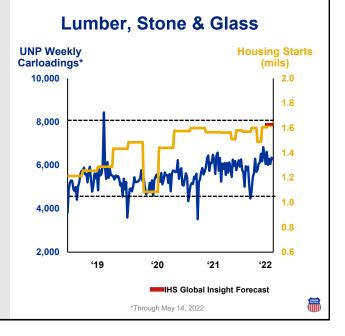
Hutchins, TX (12 miles south of Dallas)

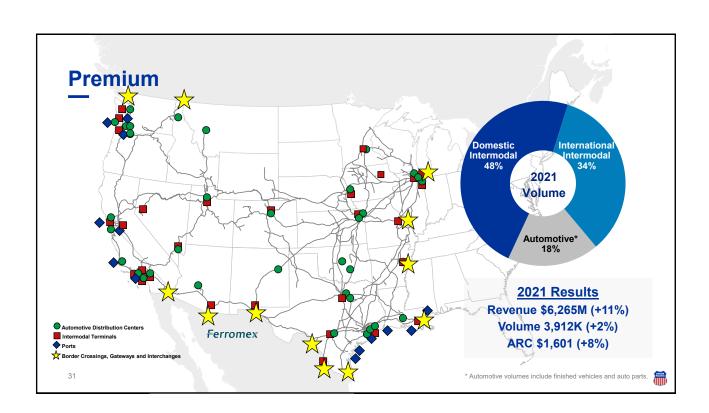
- 3,000-acre site for premier rail service
- Close proximity to Interstates 45, 20, 30 and 35
- Adjacent to UP's Dallas Intermodal Terminal
- Rail-served sites for manufacturing and distribution along with refrigerated/cold storage
- Shovel ready sites increasing customers speed to market

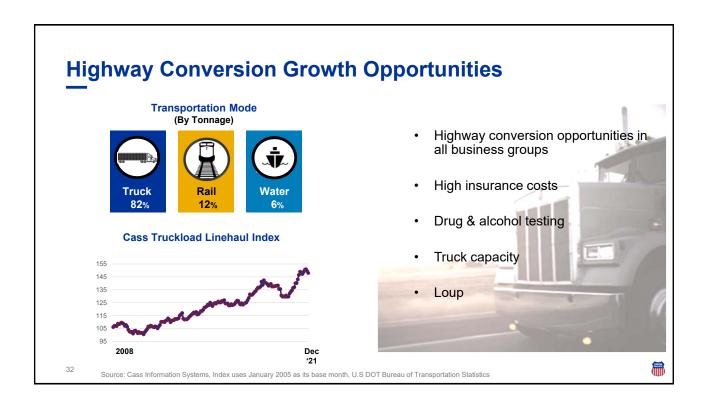


Housing Trends

- UP lumber, stone & glass business correlates with housing starts
- Housing also drives appliances, roofing, rebar, aggregates, and cement demand
- Housing related shipments represent ~5 % of current UP volumes







Global IV Grain Transload

- Union Pacific grain facility operated by JCT, 50/50 joint venture between Consolidated Grain and Barge and Gavilon Grain
- Competitive Joliet area transload with on site containerization
- Converting empty containers to loaded westbound exports from Chicago
- Aligns international service product to be more competitive
- First Loads First Quarter 2022





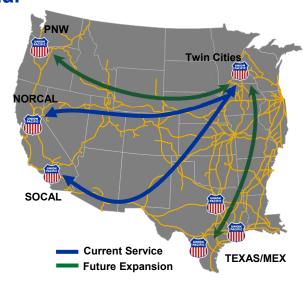




Twin Cities Intermodal Terminal

Expanding Market Reach for Growth

- Opened pop-up Twin Cities Intermodal Terminal in January 2021
- Located in heart of the Twin Cities metropolitan area
- Gives customers in the Twin Cities metro efficient access to Union Pacific's intermodal network
- Expansion expected to be completed at the end of 2022 for full intermodal terminal build capable of 100,000 annual lifts



34

Ф

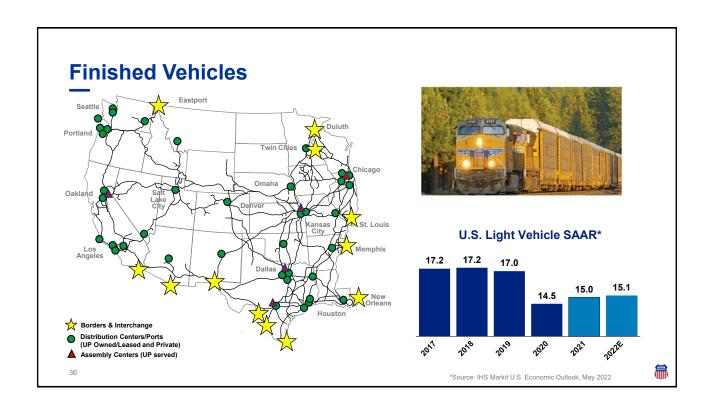
Inland Empire Intermodal Terminal

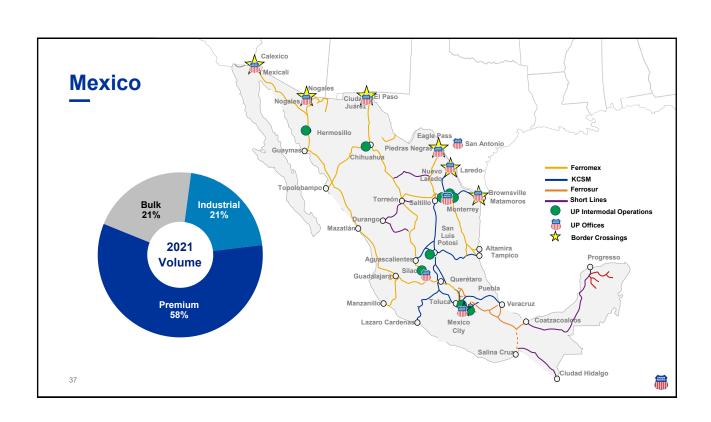
Expanding Our Footprint to Capture New Markets



- Inland Empire is the fastest growth region in California
 - 2 million imports (in cargo capacity units) trucked annually to Inland Empire
 - Estimated ~15 million truckloads of long and short haul freight
- Increasing our footprint in 2022 and expanding in future years
- Initial service offering to/from Chicago
- Additional markets to be added throughout the full build

PACE OF THE PACE O





Commercial Focus – It's All About the Customer









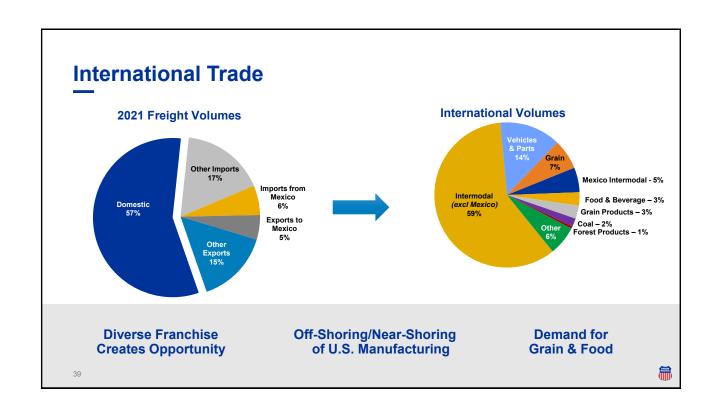
Win with Lower Cost Structure

Working Collaboratively

Customer Centricity

Expand our Network Reach

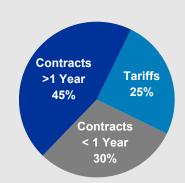




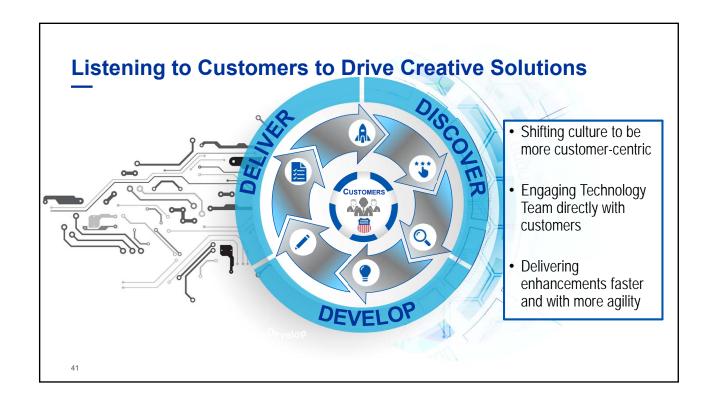
Pricing Fundamentals

- Lower cost structure from PSR allows UP to be more competitive in the market
- Balanced portfolio provides flexibility for repricing as value grows
- Pricing dollars in excess of inflation dollars

Balanced Revenue Portfolio







Customer Obsession in Technology

Designing from a Customer Perspective



Customer Focused, Transparent and Streamlined work processes to deliver results faster



Product

Shifting from a project mindset to a customer-centric continuous delivery product organization



Digitization

Customer experience, market intelligence, visibility & supply chain integration for growth



Data Analytics

Create a modern data foundation to create insights and intelligent experiences that are focused on the customer

42



Improving the Customer Experience Through APIs

- Developed approximately 50 integration services for customers based on their needs
- Real-time access to data between applications and devices
- Streamline and automate workflows
- Enables customer to take action on their shipments from their interfaces
- · Expands visibility into the supply chain



Shipment Learn about your shipment(s) including their locations, events, product, status and ETA



Order In Request rail car if you are an Order In



Equipment Display details and characteristics of specific equipment IDs





Location/Tracks Display information about tracks at your facility



Release Identify rail cars to be released to/from an industry



Cases (Service Issues) Retrieve case (service issue) status, details and responses



Accounts/Contacts Retrieve information associated with your business(s) and people



UPGo - Intermodal Provides intermodal driver services to expedite the intermodal terminal experience





Developing Rail Solutions for Customers to Grow



Locating Customers on UP

- 25+ Focus Sites
- AccessUP Streamlining customer track projects

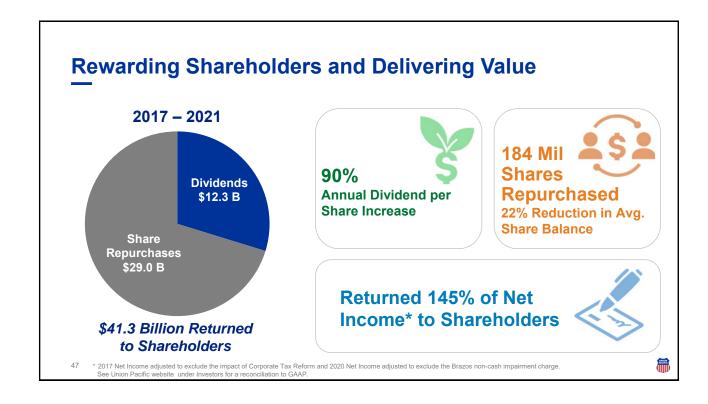


Partnering with Loup

- Investing in the Transload Network
- 15+ Railports





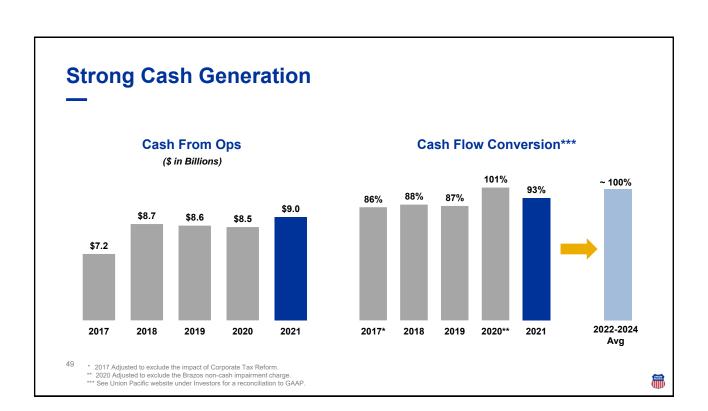


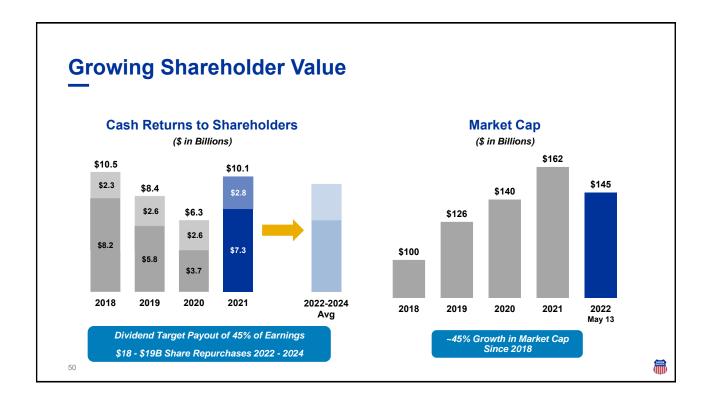
BETTER INVESTING Expanding Margins and Driving Returns Operating Ratio Earnings Per Share ROIC*** (Percent) \$9.95 62.8% 62.7% 16.4% \$8.38 \$8.19 60.6% \$7.91 15.1% 15.0% 58.5% 14.3% \$5.79 57.2% 13.7% 163 2018 2019 2020** 2018 2019 2020** 2017* 2018 2019 2020** 2021 7 Day Volume (000s)

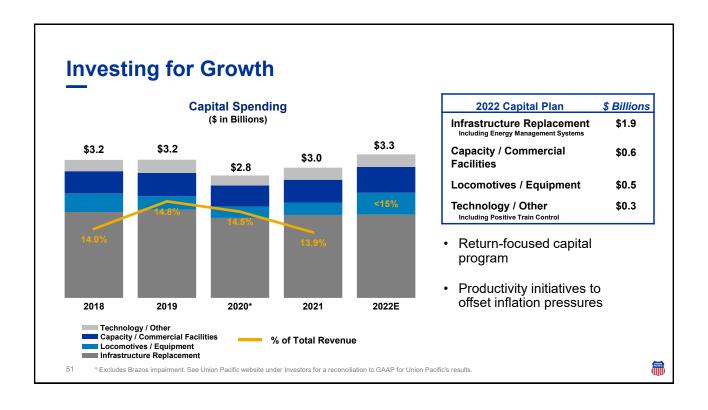
* 2017 Adjusted to exclude the impact of Corporate Tax Reform.

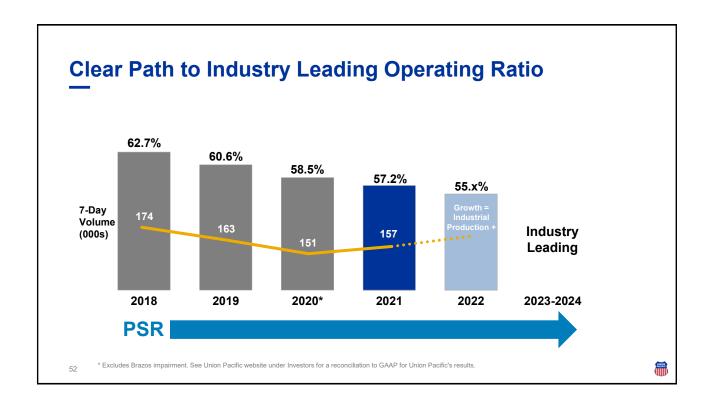
** 2020 Adjusted to exclude the Brazos non-cash impairment charge.

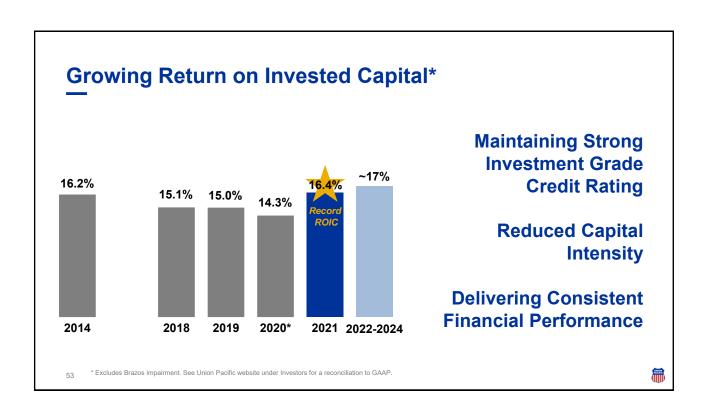
*** See Union Pacific website under Investors for a reconciliation to GAAP.













TOGETHER - ENVIRONMENTAL, SOCIAL, AND GOVERNANCE

May 2022



ESG at Union Pacific

ENVIRONMENTAL

- · Net Zero by 2050
- 26% absolute reduction in Scope 1 and 2 GHG emissions by 2030
- Alternative fuel blend targets for 2025 and 2030
- Climate Action Plan published in 2021
- Announced acquisition of 20 battery-electric locomotives

SOCIAL

- 11% women by 2030
- 40% people of color representation by 2030
- We Are One Human Capital Report published in February 2022
- Increasing YOY spend with diverse suppliers by 20%
- Investing in our communities through Community Ties

GOVERNANCE

- Integrating ESG risk into ERM
- Conducting Climate Scenario Analysis in 2022
- TCFD, SASB, CDP reporting in 2022
- Evolution of ESG KPIs in executive compensation scorecard





Science-Based Targets —



Reduce absolute scope 1 and 2 GHG emissions from operations 26% by 2030 against a 2018 baseline



Includes locomotive well-to-wheel



Goal type: Absolute v. Intensity Goal

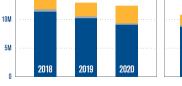



Target intensity: Well below 2° versus 1.5°



Re-evaluate in 2025

GHG EMISSIONS RELATED TO SBTI COMMITMENT – CO_2e (METRIC TONS)*





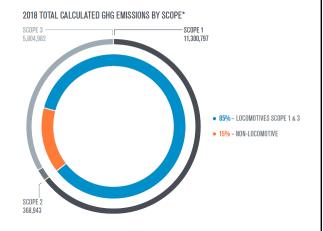


Reducing Locomotive GHG Emissions



- Reduced fleet requirements allow us to retire less efficient locomotives
 - Modernizing existing fleet improves reliability
 - Increasing train length reduces fleet requirements
 - Rail cleaning technology improves tractive effort, requiring fewer locomotives
- Improving fuel consumption reduces GHG emissions
 - Energy Management Systems (EMS)
 - Idling Technology

58



*Restated data reflects an emissions factor change for Scope 3 fuel and recalculation for Scope 2 purchase electricity.



Adding Battery Electric Locomotives to UP Fleet






- Announced acquisition of 20 total batteryelectric locomotives from Progress Rail and Wabtec
- Total investment expected to exceed \$100 million including locomotives and yard infrastructure
- Locomotives will be used in yard operations in California and Nebraska to test performance in warm and cold weather
- For every 10 battery-electric locomotives used, approximately 4,000 tons of carbon will be eliminated annually, the equivalent of removing 800 cars from the highway
- Locomotives will arrive in late 2023, with complete delivery expected by late 2024



Sustainable Supply Chain Solutions

- Helping customers reduce Scope 3 GHG emissions
 - Moving freight by train versus truck reduces GHG emissions by up to 75%
 - Avoided 22.9 million tons CO2e in 2021
 - Carbon Emissions Calculator
 - · Calculate GHG emissions savings
 - Sending emissions savings estimate to customers since 2013
- New market opportunities:
 - Electric vehicles and components
 - Low carbon fuels and feedstocks
 - Renewable energy markets
 - Recyclables



"If just 10% of the freight shipped in the largest trucks went by rail instead, we would be removing 3,300,000 cars from the road."

- President Joe Elden



Moving Environmentally Responsible Products







Biofuels are the Future



Use of biofuels represent the highest potential GHG reduction project in our 10-year plan

Biofuels are relatively carbon neutral

Biofuels are fuels made from renewable sources: soy, corn, canola, palm oil, tallow, etc.





Two types of Biofuel diesel exist today:

- Biodiesel
- · Renewable Diesel



OEM's limited use to B5 & R30



Biofuels are in short supply & subsidies are needed to make them economic

62



Building a Sustainable Future 2030



Building Responsible Foundations

Health, Safety, and Well-Being Business Ethics and Conduct Cybersecurity

Risk Management & Internal Control



Investing in Our Workforce

Diversity & Inclusion Talent Attraction,

Talent Attraction, Development, and Retention



Driving Sustainable Solutions

Improved Customer Service
Profitable and Responsible
Growth



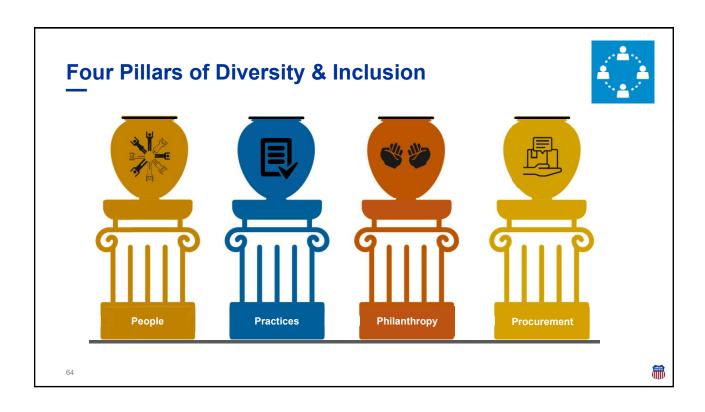
Sustainable Transportation for Our Customers

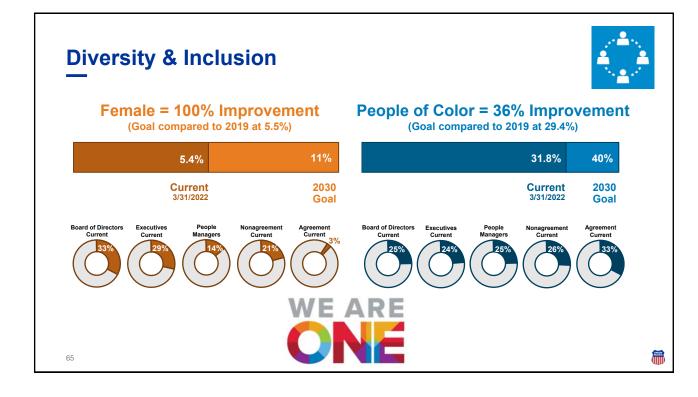


Strengthening Our Communities

Investments Where We Work and Live







Expanding Educational Opportunities



- Innovative partnership with the University of Nebraska at Omaha
- Reimburse employees 100% of tuition* for classes to earn an undergraduate or graduate degree, or a certification program directly related to the employee's job

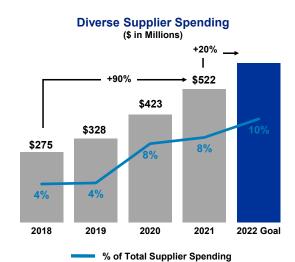


*Up to a maximum of \$5,250 per calendar year



Growing Diverse Supplier Spending











Strengthening Our Communities





16M From underserved populations





